Product size: H x L x W (mm) Double: 1200 x 2190 x 1575 King: 1200 x 2290 x 1725 Super King: 1200 x 2290 x 2025 Mk1 221026

## Before you start

Thank you for purchasing the Cambourne Bed Frame.

Please read these instructions fully prior to assembly to familiarise yourself with the various stages of construction. Carefully open all packs supplied and check the contents against the parts and fittings check list. Do not destroy any of the packaging until you are certain that you have all the necessary parts for the assembly.

This item is heavy once assembled. Please try to assemble the item as close as possible to the point of use. Take care when moving the item to avoid personal injury or damage to the product and always lift rather than drag.

There are small components used in the construction of this furniture as well as plastic packaging, these should be kept away from young children whilst assembling.

#### Product Safety

All assembly fastenings should always be tightened properly and care should be taken to ensure that no fittings are loose. Periodically check and ensure that all components are in their proper position, free from damage, and that all connectors are tight.

Please note depending on the lighting, positioning and surroundings of your room, the shade of the colour can sometimes appear slightly different. Over a period of time the colour might lighten or fade slightly due to light exposure.

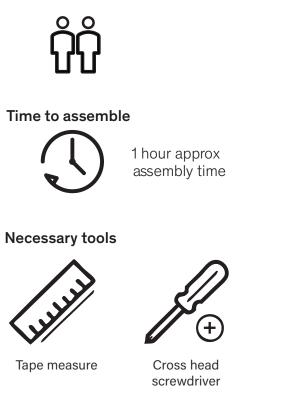
### Product Care

To clean, slightly moisten cloth with water and wipe surfaces. A damp cloth holds dust and prevents damage. repeat with a dry, soft, lint-free cloth or, if fabric, remove dust using a low suction vacuum cleaner.

Do not use abrasives or cleaning products which may contain ammonia or solvents as they will damage the finish.

### Number of people required to assemble

Two people to assemble the product and two people to lift in to position.



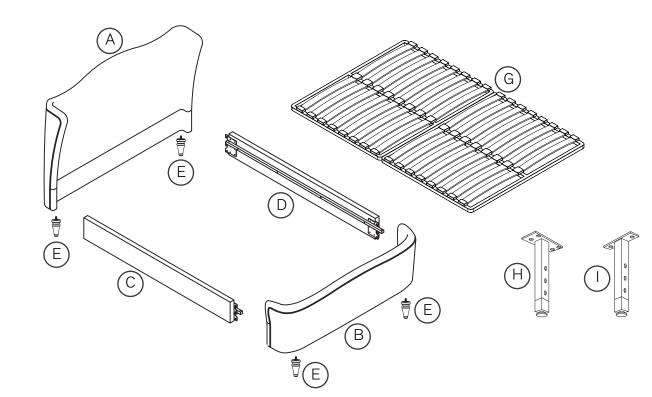
### Missing parts or faulty products

If you are missing any fixtures or fittings during assembly, or a part is unfortunately faulty please call our customer service team on 01243 380600

## Parts

### Important infomation

The bed you have purchased comes with sprung slats, please follow the instructions below in the current order. The metal frame & slats (G), the support legs (H&I) and support leg bolts (p) are packed in the sprung slat frame carton that is supplied as a separate pack.



1

1

1

1

4

### Parts list

- A. Headboard
- B. Footboard
- C. Side Rail LH
- D. Side Rail RH
- E. Legs

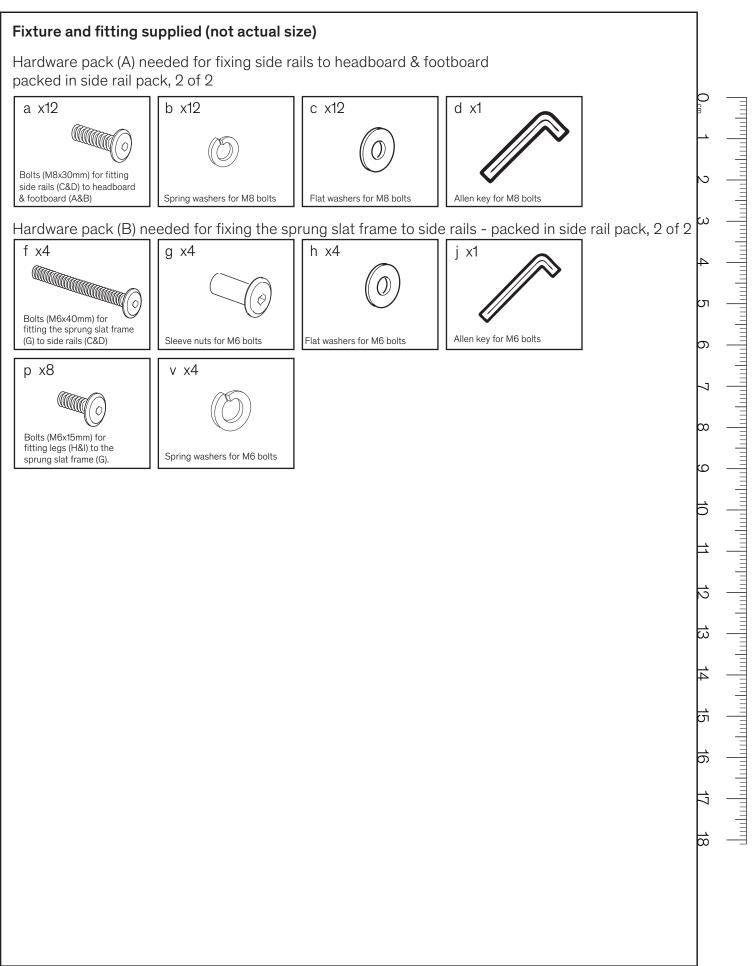
These parts are supplied in the Sprung Frame Carton		
G.	Sprung Slat Frame	1
Н.	Sprung Slat Frame Centre Support Leg	1
Ι.	Sprung Slat Frame Outer Support Legs	2

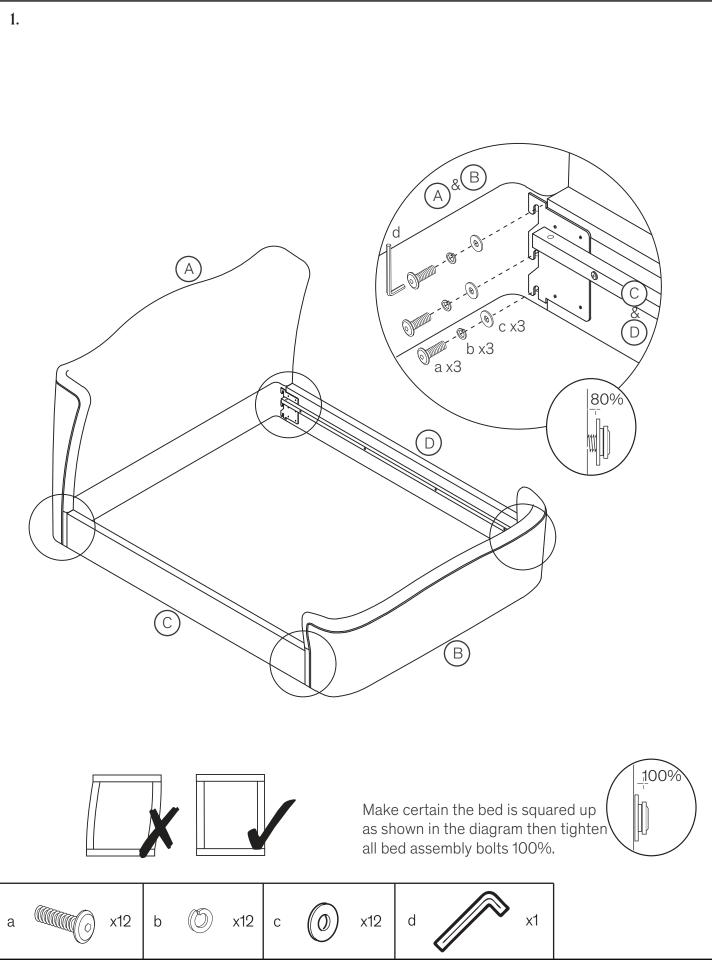
ω

5

6

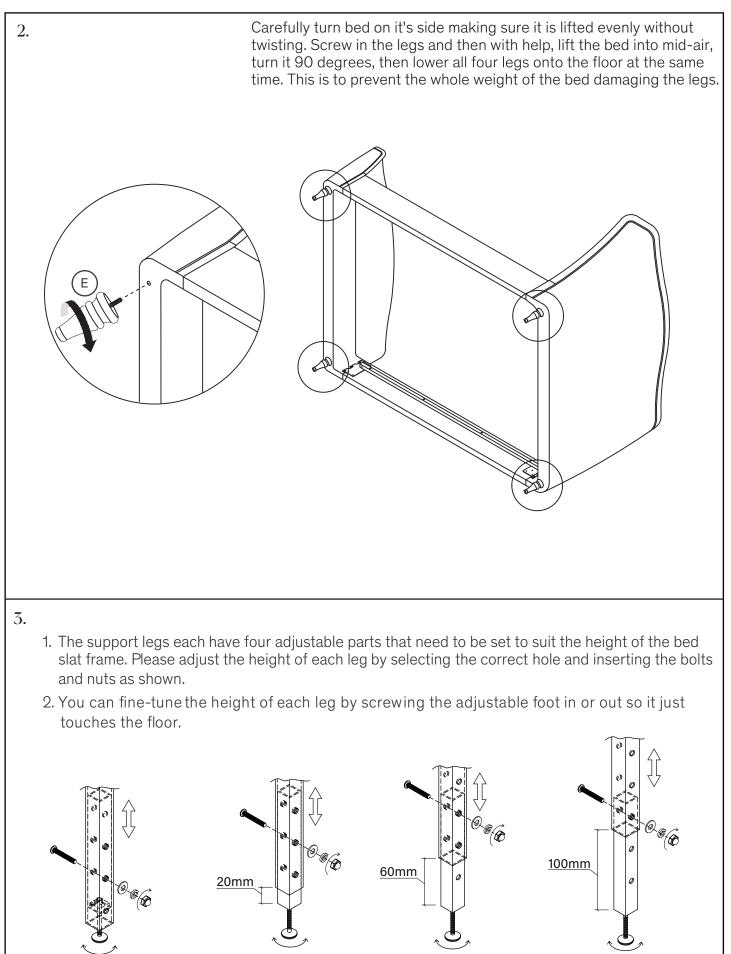
ħ



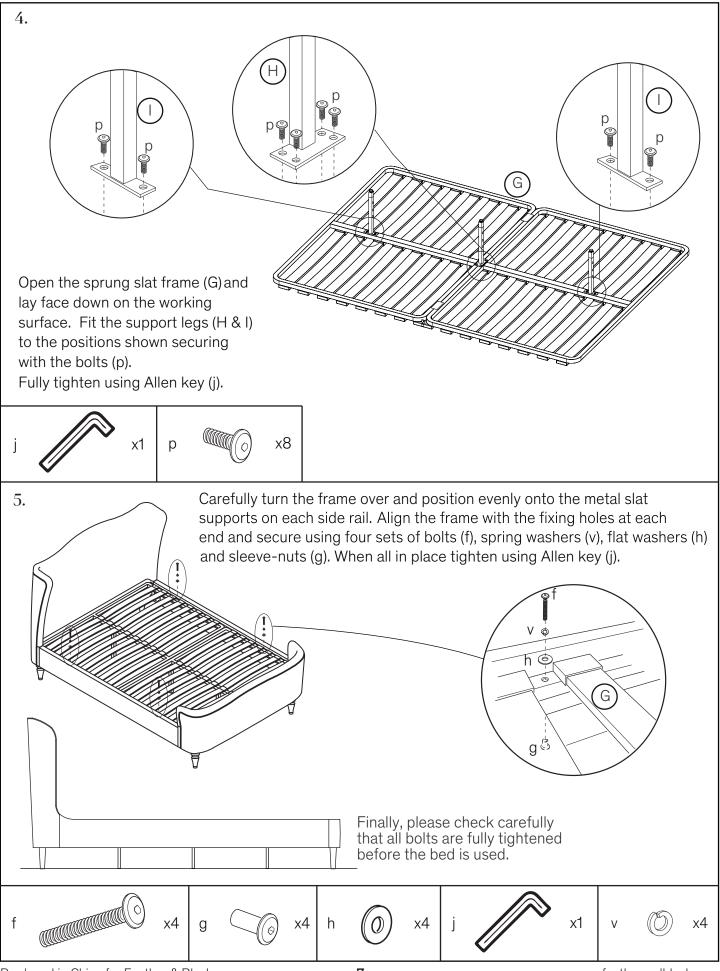


Produced in China for Feather & Black

www.featherandblack.com



Produced in China for Feather & Black



Produced in China for Feather & Black

www.featherandblack.com

